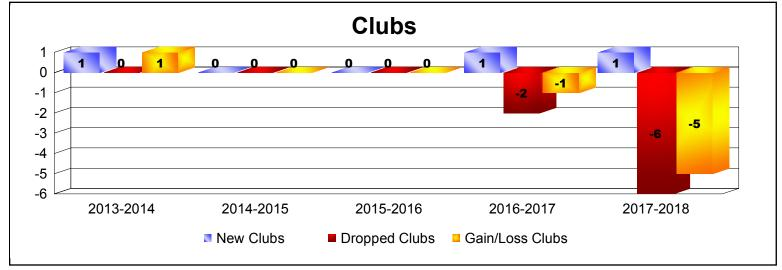
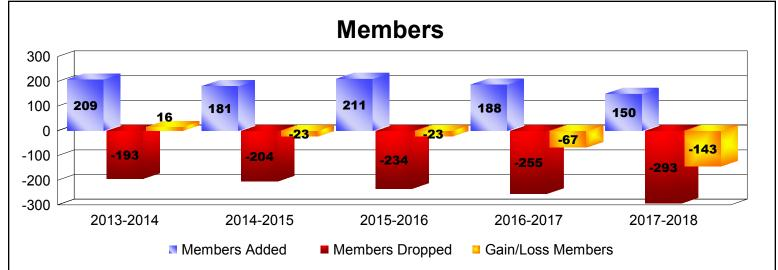
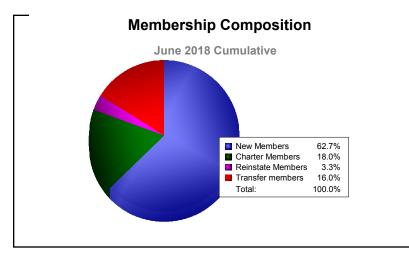
District 13 OH3

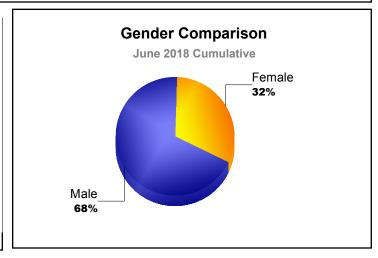
As of June 2018 Cumulative

Year	New Clubs	Dropped Clubs	Gain/ Loss Clubs	New Members	Charter Members	Reinstate Members	Transfer Members	Total Member Added	Total Members Dropped	Gain/ Loss Members
2013-2014	1	0	1	174	25	3	7	209	-193	16
2014-2015	0	0	0	162	0	7	12	181	-204	-23
2015-2016	0	0	0	176	2	28	5	211	-234	-23
2016-2017	1	-2	-1	152	29	1	6	188	-255	-67
2017-2018	1	-6	-5	94	27	5	24	150	-293	-143
Average	1	-2	-1	152	17	9	11	188	-236	-48









MBR0065 Page 1 of 1 8/27/2018 9:25:33AM